

MOSENERGO Presentation of 9m2010 IFRS Results

December, 2010

The information contained herein has been prepared using information available to Mosenergo at the time of preparation of the presentation. External or other factors may have impacted on the business of Mosenergo and the content of this presentation, since its preparation. In addition all relevant information about Mosenergo may not be included in this presentation. No representation or warranty, expressed or implied, is made as to the accuracy, completeness or reliability of the information.

Any forward looking information herein has been prepared on the basis of a number of assumptions which may prove to be incorrect. Forward looking statements, by the nature, involve risk and uncertainty and Mosenergo cautions that actual results may differ materially from those expressed or implied in such statements. Reference should be made to the most recent Annual Report for a description of the major risk factors.

This presentation does not constitute or form part of any advertisement of securities, any offer or invitation to sell or issue or any solicitation of any offer to purchase or subscribe for, any shares in Mosenergo, nor shall it or any part of it nor the fact of its presentation or distribution form the basis of, or be relied on in connection with, any contract or investment decision.



9m2010 highlights

Operational highlights¹

	9m2009	9m2010	Change
Electricity Output, mn kWh	44,078	45,369	+2.9%
Electricity Sales, mn kWh	45,768	45,444	-0.7%
Heat Output, thous Gcal	42,393	45,377	+7.0%
Heat Rate, grf/kWh	253	263	+4.0%

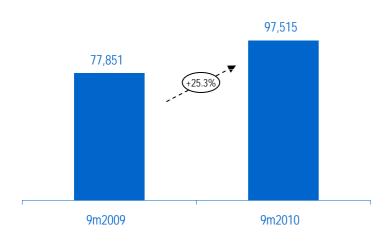
Financial highlights, mn RUR

	9m2009	9m2010	Change
Revenue	77,851	97,515	+25.3%
Variable Costs	51,789	70,007	+35.2%
Fixed Costs ²	14,830	16,373	+10.4%
EBITDA	9,940	11,671	+17.4%
Depreciation of PP&E	8,620	9,115	+5.7%
Operating Profit	1,320	2,556	+93.6%
Profit for the Period	1,096	3,398	+210.0%

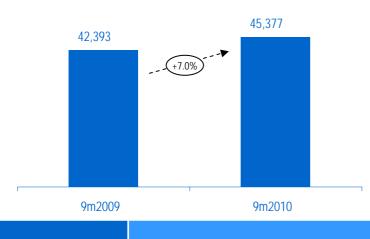
¹Mosenergo Management Report Data ² Excluding depreciation of PP&E



Revenue, mn RUR



Heat Sales, thous Gcal



Electricity Sales, mn kWh



Prices and Tariffs¹

	9m2009	9m2010	Change
Average Electricity Price, RUR/MWh	592	796	+34.5%
Average Heat Tariff, RUR/Gcal	720	885	+22.9%

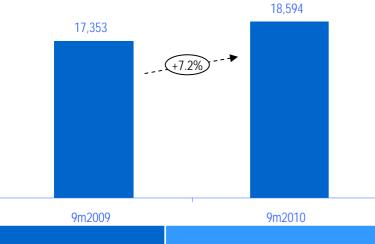
¹ Mosenergo Management Report Data



Variable Cost Structure, mn RUR

Variable Costs	9m2009	9m2010	Change
Cost of materials, including.	40,023	54,177	+35.4%
Fuel expenses	34,459	48,993	+42.2%
Purchased heat and electricity	3,917	3,725	-4.9%
Water usage	853	733	-14.1%
Other materials	794	726	-8.6%
Heat transmission	11,766	15,830	+34.5%
Total VC	51,789	70,00 7	+35. 2 %

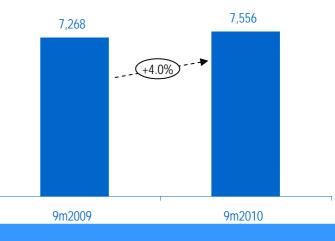
Fuel Consumption, thous trf



Fixed Cost Structure, mn RUR

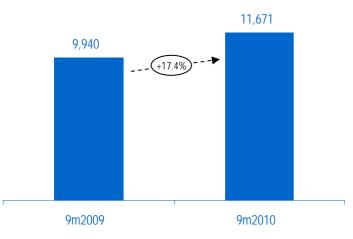
Fixed Costs	9m2009	9m2010	Change
Personnel expenses, including.	7,268	7,556	+4.0%
Wages and salaries	5,510	5,502	-0.1%
Termination benefits	172	529	+207.6%
Personnel expenses from restructured operations	80	253	+216.3%
Maintenance & repairs	1,792	2,812	+56.9%
Taxes other than income tax	1,791	1,957	+9.3%
Other external suppliers	1,880	1,852	-1.5%
Other operating expenses	2,099	2,196	+4.6%
Total FC	14,830	16,373	+10.4%

Personnel Expenses, mn RUR



CMOSENERGO EBITDA & Net Profit

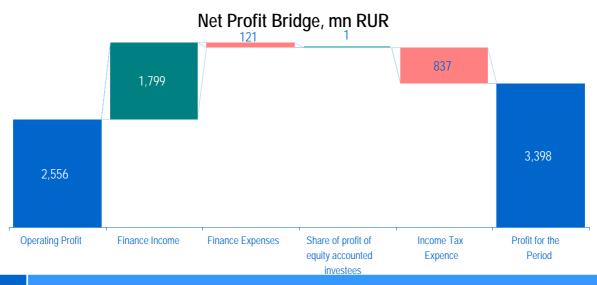
EBITDA, mn RUR



Operating Profit Composition, mn RUR

	9m2009	9m2010	Change
Revenue	77,851	97,515	+25.3%
Other operating income	242	536	+121.5%
Other operating expenses	2,099	2,196	+4.6%
Variable costs	51,789	70,007	+35.2%
Fixed costs ¹	12,731	14,177	+11.4%
Depreciation of PP&E	8,620	9,115	+5.7%
Loss from change in fair value of investment property	1,534	-	-100.0%
Operating profit	1,320	2,556	+93.6%

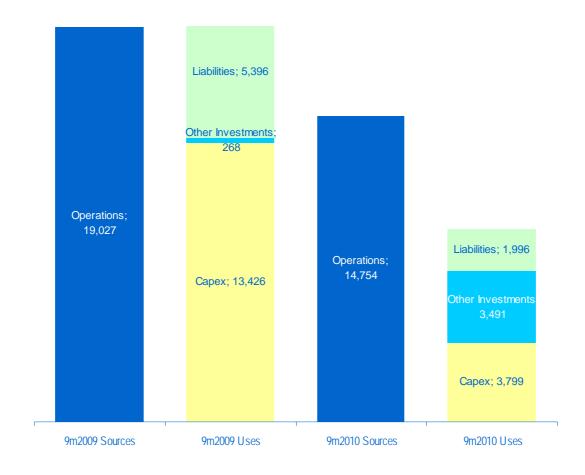
¹ Excluding depreciation of PP&E and other operating expenses



6

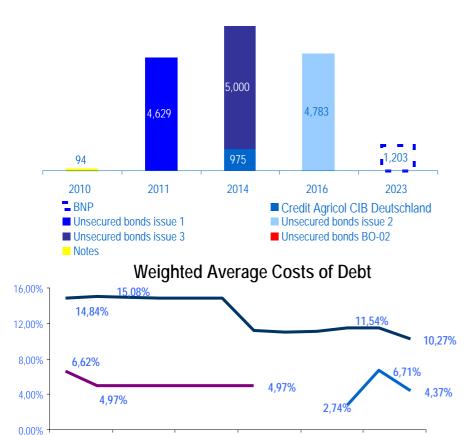


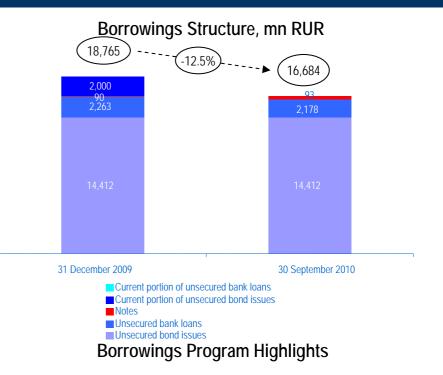
Sources and Uses of Cash, mn RUR



CALCE TRANSPORTED Debt and Liabilities

Maturity Profile as of 30 September 2010, mn RUR





- Increase of share of long-term borrowings in the total loan portfolio
- Reduction of the average cost of debt
- Reduction of the total borrowings amount

8

Mar 09

May 09

Jul 09

% RUR — % EUR — % USD

Sep 09

Nov 09

Jan 09



Thank You for Your Attention!

IR contacts:

Ekaterina Pavlova Tel. (495) 428-47-83 (46-07) <u>PavlovaEA@mosenergo.ru</u> <u>E.Pavlova@gazenergocom.ru</u>

Denis Voronchikhin Tel. (495) 957-1-957 (34-57) VoronchikhinDS@mosenergo.ru